The JSE as a listings and trading venue

The COJ01 green bond

12th Nov 2014 Graham Smale

Director: Market and Product Innovation



Unique features of the SA bond market

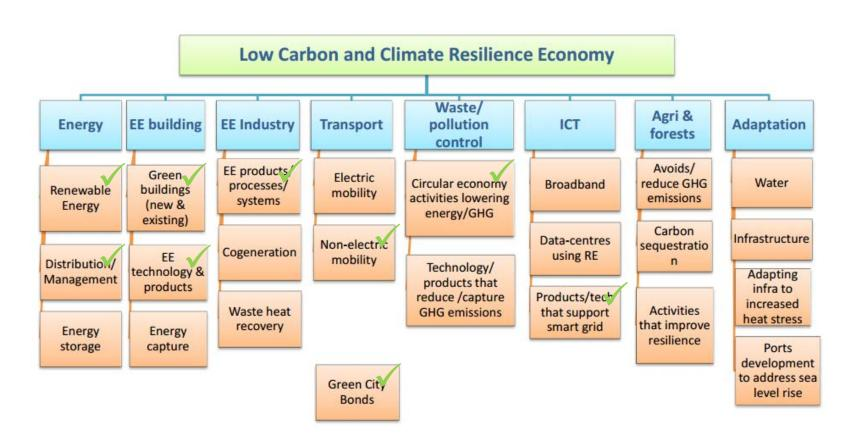


- Dominance of listed bonds
 - Driven by investor mandates
- No specific clauses in the listing requirements for "green" bonds
- All listed bonds traded by SA-domiciled entities are currently reported to the JSE for matching, clearing and settlement
- SA bond market is global both in terms of beneficial owners and intermediaries
 - 35% of SA Government bonds are owned by non-residents

The COJ01 ticks many boxes

Climate Bonds Initiative taxonomy

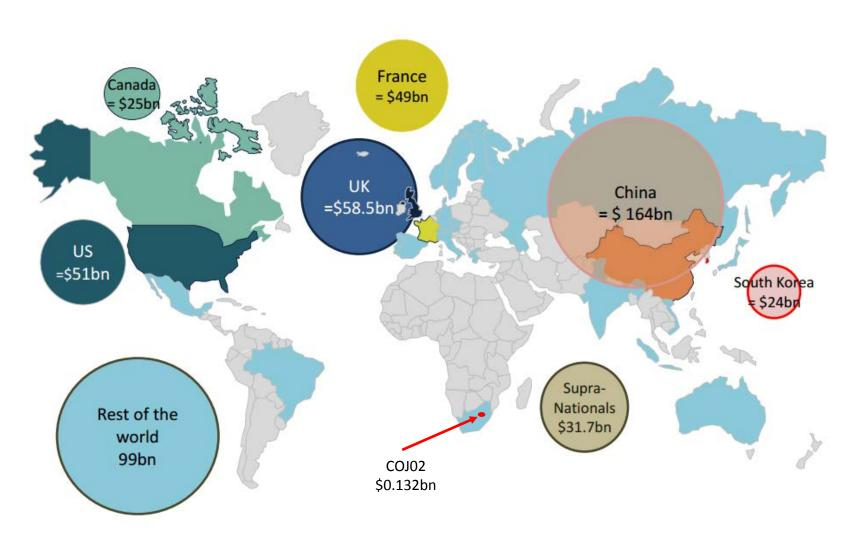




SA is on the map despite its size

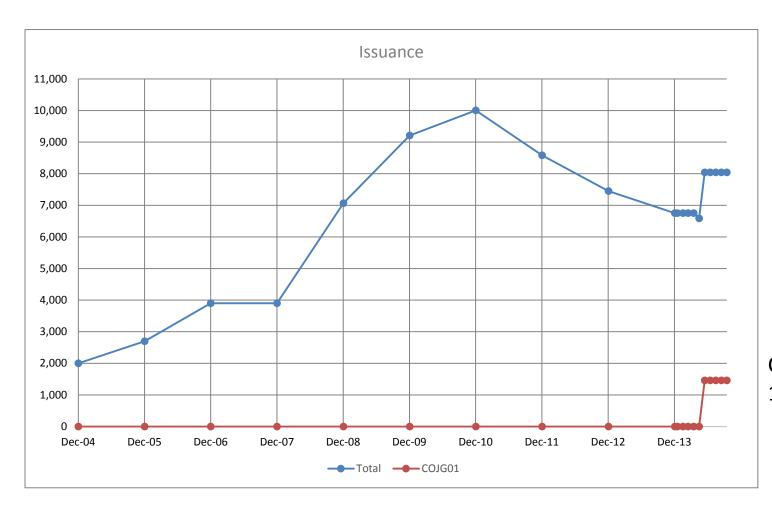
"Bonds and Climate Change: State of the Market 2014" - Climate Bonds Initiative





The first issue by COJ in 4Y

JS≣



COJ01=1.5bln 18% of issuance

Some quick stats



- 6 issues
- ~25 trades per month
- ~100m nominal traded per month
- COJ02
 - Issued at 185 b.p. over companion SAGB
 - ~0.25% narrower spread than equivalent "nongreen" COJ bond
 - Little to no trade on bond since issuance

The investor demand is there

Questions?

JS≣

